

INVESTIGATING SATISFACTION AS MEDIATING VARIABLE ON THE EFFECT OF PRODUCT QUALITY AND PERCEIVED PRICE TO REPURCHASE INTENTION – THE CASE OF WARDAH COSMETICS IN INDONESIA

Eric Santosa

Research Scholar, Economics and Business Faculty, Stikubank University, Semarang, Central Java, Indonesia

Received: 03 Jun 2022

Accepted: 07 Jun 2022

Published: 10 Jun 2022

ABSTRACT

A lot of studies indicated that the effect of satisfaction to repurchase intention was still ambiguous. So the first aim of the study was to examine the effect of satisfaction to repurchase intention. The second purpose was to investigate the position of satisfaction whether it was a mediating variable. The study employs product quality and price perception to control satisfaction. Accordingly, the second purpose of the study was, first to investigate satisfaction on the relation of product quality-satisfaction-repurchase intention, and second, to investigate satisfaction on the relation of perceived price-satisfaction-repurchase intention. Data were collected from 113 respondents who buy and use Wardah Cosmetics, and distributed through google form. Amos 22.0 and SPSS 21.0 were operated to analyze the data. The results showed that satisfaction apparently had effect on repurchase intention and satisfaction positioned as mediating variable on the relation of perceived price-satisfaction-repurchase intention. Conversely, on the relation of product quality-satisfaction-repurchase intention.

KEYWORDS: Product Quality, Price Perception, Satisfaction, Repurchase Intention

INTRODUCTION

Ajzen (1991) proclaims that a particular behavior is commonly predicted by intention. The intention accordingly posts a strategic position, since if it does not arise, behavior could not happen. Marketing discipline, particularly Customer Behavior, borrows the theory and has been applied in purchasing practice. So, if a particular customer doesn't have intention to purchase, purchase behavior never occurs. When the case is repeated, the customer then wants to repurchase the same product. A repurchase behavior, likewise, also determined by an intention to repurchase.

Intention to behave, in accordance with theory of planned behavior (TPB) (Ajzen, 1991), is controlled by attitude, subjective norm and perceived behavioral control. Attitude can be described as behavioral belief and its evaluation. Subjective norm could be explained as a push from inside and outside. Perceived behavioral control could be determined as perceived facilities and control belief. TPB likely emphasizes to individual's psychological aspects. Researches also find that actually intention is affected by other factors such as brand image, country of origin of products, product attributes, subjective norm, perceived behavioral control, attitude and atmosphere of the shop (Imelia & Ruswanti, 2017); product quality, and brand advertising (Mirabi, Akbariyeh & Tahmasebifard. 2015); promotion, business competency, easiness and comfortable, group reference and trust (Wirawan *et al.* 2021);perceived ease of use, perceived usefulness, trust, and self-efficacy (Shankar & Datta, 2018). Probably some other researchers might find some other different factors as well.

How about repurchase intention, is it controlled by attitude, subjective norm and perceived behavior control and other many factors too? Actually, TPB itself doesn't refer to repeated behaviors. It likely denotes to just particular behavior. So, the three predictors of intention seemingly do not have strong effect on repurchase intention.

Parasuraman, Zeithaml, & Berry (1985, 1988) suggest that firms should offer competitively the best service quality to customers to make them repurchase. The concept of competitively the best service quality likely refers to satisfaction. It is understandable that consumers rebuy the same products or to the same firm because of satisfaction. The relation of satisfaction and repurchase likely denotes to popular concept which researchers frequently use (Ihzan, Balaraba & Jakada, 2016). In addition, repurchase and satisfaction generate a powerful effect on firms' performance by offering a competitive advantage (Edvardsson, *et al.* 2000; Lam*et al.* 2004; Reichheld, Markey and Hopton 2000; Zineldin 2006), and numerous loyal consumers (Mellens, Dekimpe & Steenkamp 1996; Zineldin 2006),

A lot of researchers do not have a good result when exploiting a direct link between satisfaction and repurchase (Mittal & Kamakura 2001). Some find that the relation is weak (Hombury & Annette 2001; Kumar 2002; Quick & Burton 2000; Seiders et al. 2005; Shih & Fang 2005). Even Powers & Valentine (2008) find that although customers might have satisfaction, they purchase other products on other firms.

Relating to TPB that behavior should be predicted by intention, the study applies the intention as a predictor of repurchase. The concept is in line with some researchers' suggestion, such as Silk & Urban (1978), Morgan & Rego (2006), Pérez *et al.* (2007) and Morwitz, Steckel & Gupta (2007). A lot of studies demonstrate that really satisfaction has effect on repurchase intention (Anuwichanont and Mechinda, 2009; Kuo and Tang, 2011, Eid, 2011, Miremadi *et al.* 2011; Dharmesti and Nugroho 2012; Srivastava 2014; Ihzan, Balarabe & Jakada, 2016; Wahyuni and Ginting 2017; Wijaya *et al.* 2018; Ivana *et al.* 2020; Zaid, 2020; and Nguyen, Nguyen & Tan, 2021). However, some find that it does not have effect on purchase intention (Gautama, Surjani & Hidayat, 2012; Dehghana, Alizadeh & Alamouti, 2015). Accordingly, one of the purposes of the study is to examine the relation of satisfaction and repurchase intention.

Satisfaction refers to the degree of overall pleasure or contentment felt by the customer, resulting from the ability of the service to fulfill the consumer's desires, expectations and needs in relation to the service (Ihzan, Balarabe & Jakada, 2016). What factors affect satisfaction? Some researchers find that satisfaction is controlled by some factors, such as service quality (Alfin *et al.* 2013; Montung, Sepang & Adare. 2015; Sjaharuddin, 2015); product quality, price and location (Bailia, Soegoto & Loindong. 2014); perceived price (Montung, Sepang & Adare. 2015; Rivai & Wahyudi, 2017);image (Savitri & Wardana, 2018);and brand equity (Susanty & Kenny, 2015; Shahroodi *et al.*2015; Jorfi and Gayem, 2016; Souri, 2017),

The study exercises product quality (Bailia, Soegoto & Loindong. 2014) and perceived price (Montung, Sepang & Adare. 2015; Rivai & Wahyudi.2017) as controllers of satisfaction. The use of the variables is in accordance with the object of the study. Thus, the model is the relation among product quality and perceived price with satisfaction, and the impact to repurchase intention. Supposed product quality and perceived price have effect on satisfaction, and satisfaction have effect on repurchase intention, a question arises, can satisfaction be a mediate variable? The question apparently is the main aim of the study.

METHODS

Respondents are those who ever buy and use Wardah cosmetics. Sample consists of 113 respondents. It is withdrawn by non-probability sampling, particularly convenience and judgment method (Cooper & Schindler, 2001; 2008). Data submitted by questionnaire utilizing Likert scale ranging from 1= completely not agree to 5= completely agree, which is distributed through google form. While confirmatory factor analysis is in use to identify validity, Cronbach's alpha test is exercised to assess the reliability. Further, data are analyzed by the use of Amos 22.0 and SPSS 21.0.

RESULTS

Confirmatory Factor Analysis (CFA)

Variable PQ and PP; SAT and RPI

Applying confirmatory factor analysis (CFA), the loading factor of indicators is as follows.

Table 1. Validity of PQ1, PQ2, PQ3, PQ4, PP1, PP2, PP3, PP4, SAT1, SAT2, SAT3, RPI1, RPI2, RPI3, RPI4

Table 1				
Indicators	Loading Factors	Justification		
PQ1	0.570	Valid		
PQ2	0.561	Valid		
PQ3	0.798	Valid		
PQ4	0.839	Valid		
PP1	0.640	Valid		
PP2	0.735	Valid		
PP3	0.768	Valid		
PP4	0.722	Valid		
SAT1	0.757	Valid		
SAT2	0.879	Valid		
SAT3	0.745	Valid		
RPI1	0.688	Valid		
RPI2	0.710	Valid		
RPI5	0.820	Valid		
RPI4	0.666	Valid		

Source: Data Analysis

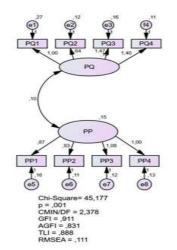


Figure 1. CFA of Variables PQ and PP.

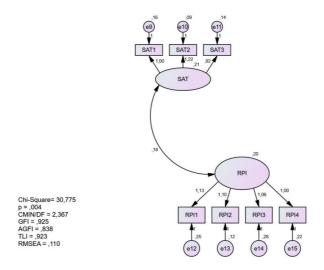


Figure 2: CFA of Variables SAT and RPI.

All indicators employed in the study are above the threshold (0.5). So, they are worthy to be valid (Ghozali, 2011) (Table 1, Fig. 1, Fig. 2).

Test of Reliability

Based on 0.6 as a threshold (Ghozali, 2011), the Cronbach's alpha scores of PQ, PP, SAT and RPI are above on it. As a consequence, they are reliable (Table 2),

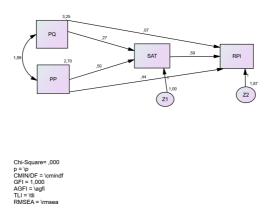
······································						
Variables	Cronbach's a	Cut-off Point	Justification			
PQ	0.768	0.6	Reliable			
PP	0.808	0.6	Reliable			
SAT	0.832	0.6	Reliable			
RPI	0.806	0.6	Reliable			

Table 2: Reliability of Variables

Source: Data Analysis

Goodness of Fit of the Model

The structural equation model likely doesn't need any modification, since the GFI score is optimum (Fig.3).





Test of Hypotheses

Several relations between variables are denoted as significant effect. The influence of PQ to SAT, the influence of PP to SAT, the influence of PP to RPI and the influence of SAT to RPI, are significant. The influence of PQ to RPI is not significant (p = 0.511). Consequently, H1, H3, H4 and H5 are supported by empirical data. On the contrary H2 is not (Table 3).

	Estimate	S.E	C.R	Р	Label
$SAT \leftarrow PQ$	0.274	0.068	4.027	***	par_1
$SAT \leftarrow PP$	0.505	0.075	6.750	***	par_2
$RPI \leftarrow PP$	0.444	0.121	3.664	***	par_3
$RPI \leftarrow SAT$	0.586	0.129	4.545	***	par_4
RPI ← PQ	0.065	0.100	0.657	0.51	par_5
Source: Data	Analysis				

 Table 3: Regression Weight Among Variables

The position of SAT as mediating variable on the relation of PQ-SAT-RPI (H6) is also not supported by empirical data. Although PQ has significant effect on SAT, and SAT also has significant effect on RPI, PQ does not affect RPI significantly. On the contrary, SAT might be a mediating variable since PP has significant effect on SAT, SAT also has significant effect on RPI and PP has significant effect on RPI. The certain position of SAT as mediating variable on the relation of PP-SAT-RPI will be examined as follows: Table 4 shows that the direct effect of PP to SAT is 0.529; direct effect of SAT to RPI is 0.434. So, the sum is 0.963. Meanwhile the direct effect of PP to RPI is only 0.344, which is smaller than 0.963. Therefore the effect of PP to RPI will be better off if through SAT. In other words, it is apparent that SAT posts as mediate variable on the relation of PP-SAT-RPI. As a result, H7 is supported by empirical data.

Table 4: Standardized Direct Effect Among Variables

	PP	PQ	SAT			
SAT	0.529	0.315	0.000			
RPI	0.344	0.056	0.434			
~ ·						

Source: Amos Output

DISCUSSION

The significant effect of product quality to satisfaction is in line with the study of Bailia, Soegoto & Loindong. (2014). Likewise, the significant influence of perceived price to satisfaction supports the study of Montung, Sepang & Adare. (2015) and Rivai & Wardana. (2017). In addition, the significant effect of satisfaction on repurchase intention holds up the finding of Silk & Urban (1978), (Morgan & Rego 2006), Pérez *et al.* (2007). and Morwitz, Steckel & Gupta (2007). Anuwichanont & Mechinda (2009), Kuo & Tang (2011), Eid (2011), Miremadi *et al.* (2011), Dharmesti & Nugroho (2012), Srivastava (2014), Ihzan, Balarabe & Jakada (2016), Wahyuni & Ginting (2017), Wijaya *et al.* (2018), Ivana *et al.* (2020), Zaid (2020) and Nguyen, Nguyen & Tan(2021).

The insignificant effect of product quality on repurchase intention might be clarified as follows. Good quality of a product doesn't let customers instantly have intention to buy. A good quality of a product referring to marketers' offer might be different with customers' perception. If their perception of quality is good, it might make them to be sure that the product will give satisfaction. The customers' satisfaction certainly allows them to rebuy through repurchase intention. The finding also demonstrates this clarification. Product quality has significant effect on satisfaction, and satisfaction in turn

generates repurchase intention. The explanation likely also illuminates the reason why satisfaction doesn't post as a mediating variable. The mediating position of satisfaction on the relation of PP-SAT-RPI highlights the explanation. Although perceived price has significant effect on repurchase intention directly, but the effect is stronger through satisfaction.

CONCLUSSION

The certain relation between satisfaction and repurchase intention gives an answer of the first inquiry of the study e.g. satisfaction really has significant effect on repurchase intention. The investigation of satisfaction position results two evidences. First, satisfaction doesn't position as mediating variable on the relation of product quality-satisfaction-repurchase intention. Second, on the relation of perceived price-satisfaction-repurchase intention, the satisfaction variable posts as mediating variable.

MANAGERIAL IMPLICATION

The finding shows up the importance of satisfaction. In this study it refers to product quality and perceived price. However, it might concern to any variable that might be able to satisfaction. Repurchase intention depends on customers' satisfaction. Unless the firm will go down. The customers' satisfaction likely should be taken into account not only does on classical marketing but also on online marketing. Particularly for firms who promote their products on their own website. Customers' satisfaction is a certainty.

REFERENCES

- 1. A. Miremadi.et al. "Importance of the corporate reputation in b2b context in Iran: an empirical study." International Journal of Marketing Studies, 3(4), 146–157. 2011.
- 2. A Morgan and L.L. Rego. "The value of different customer satisfaction and loyalty metrics in predicting business performance," Marketing Science. 25.(5).426-439, 2006.
- 3. A. Parasuraman, V.A. Zeithaml, & L.L Berry. "A conceptual model of service quality and its implications for further research." Journal of Marketing, 49, 4. pp 41–50. 1985.
- 4. A. Parasuraman, V.A. Zeithaml, & L.L Berry. "Servqual: a multiple-item scale for measuring consumer perceptions of service quality." Journal of Retailing, 64,1.12–40. 1988.
- A.R. Rivai and T.A. Wahyudi. "Pengaruh Persepsi Kualitas, Citra Merek, Persepsi Hargxa terhadap Loyalitas Pelanggan dengan Kepercayaan dan Kepuasan Pelanggan sebagai Variabel Mediasi." KALBISOCIO-Jurnal Bisnis dan Komunikasi. Vol 4.(1). 29-37. 2017.
- 6. A. Shankar & Datta. "Factors affecting mobile payment adoption intention: an Indian perspective." Global Business Review. Volume: 19 issue: 3_suppl,page(s): S72-S89. 2018.
- 7. A.J Silk and G.L. Urban. "Pre-test market evaluation of new product goods: a model and measurement methodology." Journal of Marketing Research. 15.(2).171-191.1978.
- 8. A. Susanti and E. Kenny. "The relationship between brand equity, customer satisfaction, and brand loyalty on coffee shop: study of Excelso and Starbucks." Asean Marketing Journal, 7.(1), 14-27. 2015.

Investigating Satisfaction as Mediating Variable on the Effect of Product Quality and Perceived Price to Repurchase Intention – The Case of Wardah Cosmetics in Indonesia

- 9. A. Wirawan, et al. "Factors affecting online purchase intention: the case of Indonesia's e-commerce. Jurnal MEBIS (Manajemen dan Bisnis). Vol.6, No.1 Juli, 2021. pp. 74-87. 2021.
- 10. B.A. Sjaharuddin. "Pengaruh kualitas produk dan kualitas pelayanan terhadap kepuasan konsumen dan minat beli ulang." Jurnal Organisasi dan Manajemen. Vol 3 (September). 14-34. 2015.
- 11. B. Edvardsson, et al. "The effects of satisfaction and loyalty on profits and growth: products versus services." total Quality Management. vol.11(7). 917-927. 2000.
- 12. C. Homburyand G. Annette. "Personal characteristics as moderators of the relationship between customers' satisfaction and loyalty .an empirical analysis, psychology & marketing, 18, (1). 43-66. 2001.
- 13. C.W. Kuo and M.L.Tang. "Relationships among service quality, corporate image, customer satisfaction, and behavioral intention for the elderly in High Speed Rail Services." Journal of Advanced Transportation, 47.(5).512–525. 2011.
- 14. D.R. Cooper and P.S. Schindler. Business Research Methods. 7th edition. Boston: McGraw-Hill/Irwin.2001.
- 15. D.R. Cooper and P.A. Schindler. Business Research Methods. Boston: McGraw-Hill/Irwin. 2008.
- 16. E.Ibzan, F.Balarabe & B.Jakada. "Consumer satisfaction and repurchase intentions." Developing Country Studies www.iiste.org .Vol.6, No.2, 2016. pp 96-100. 2016
- 17. F. F. Reichheld, R. G. Markey and C. Hopton, "E-customer loyalty—applying the traditional rules of business for online success," European Business Journal, Vol. 12 (4)..173-179.2000.
- 18. F. Souri. "Investigate the relationship between brand equity, brand loyalty and customer satisfaction." International Journal of Scientific & Technology Research, 6.(6), 225-231. 2017.
- 19. F.T. Bailia. A.S. Soegoto and S.S.R. Loindong. "Pengaruh kualitas produk, harga dan lokasi terhadap kepuasan konsumen pada warung makan Lamongan di Kota Manado. Jurnal EMBa. Vol 2. (3). 1768-1780.2014.
- 20. I. Ajzen. "The theory of planned behavior." Organizational Behavior and Human Decision Processes. 50. pp. 179-211. 199.
- 21. I.A.P.D. Savitri and I.M. Wardana. "Pengaruh Citra Merek, Kualitas Produk Dan Persepsi Harga Terhadap Kepuasan Dan Niat Beli Ulang". E-Jurnal Manajemen Universitas Udayana, 7(10), 5748. 2018.
- 22. I. Ghozali. Aplikasi Analisis Multivariate dengan Program SPSS. Semarang: Universitas Diponegoro. 2011.
- 23. I.S. Johan, R. Indriyani and Z.V. Gaile. "Measuring repurchase intention on fashion online shopping." SHS Web of Conferences 76, 01015. 2020.
- 24. J. Anuwichanontand P. Mechinda. "The impact of perceived value on Spa loyalty and its moderating effect of destination equity." Journal of Business & Economics Research, 7. 73–90. 2009.
- 25. K. Seiderset al. "Do satisfycustomers buy more? Examining moderating influences in a retailing context." Journal of marketing. 69 (4)..26-43. 2005.

- 26. L. Nguyen, T.H. Nguyen and T.K.P. Tan. "An empirical study of customers' satisfaction and repurchase intention on online shopping in Vietnam." Journal of Asian Finance, Economics and Business. Vol 8.(1).971–983. 2021
- 27. M.D.D. Dharmesti. and S.S. Nugroho. "The antecedents of online customer satisfaction and customer loyalty." The Business & Management Review, 3, 37–46. 2012.
- 28. M.J. Quick&S. Burton. "An investigation of the determinants of repurchase in a high involvement category, paper presented at the Australian & New Zealand Marketing Academy Conference. 2000.
- 29. M.L. Eid. "Determinants of e-commerce customer satisfaction, trust, and loyalty in Saudi Arabia." Journal of Electronic Commerce Research. 12, 78–93. 2011.
- 30. M. Mellens. M. Dekimpe. and J.B.E.M. Steenkamp. "A review of brand-loyalty measures in marketing." Tijdschrift voor economie en management, 41, 507-533.1996.
- 31. M. Shahroodi, et al. "Evaluating the effect of brand equity on consumer satisfaction and brand loyalty in Large Retails of the Mazandaran Province (case study: food products industry)." European Online Journal of Natural and Social Sciences, 4(1), 1-14. 2015.
- 32. M.S. Perez. et al. Effects of service quality dimensions on behavioralpurchase intentions; A study in public-sector transport," Managing Service Quality, 17.(2). 134-151. 2007.
- 33. M. Zineldin. "The royalty of loyalty: CRM, quality and retention." Journal of Consumer Marketing. 23(7):430-437. 2006.
- 34. N.A. Dehghana, H. Alizadeh and S.M. Alamouti. "Exploring the customer perceived values as antecedent of purchase behavior." Serbian Journal of Management, 10(2), 173–188. 2015.
- 35. P. Kumar. "The impact of performance, cost and competitive considerations on the relationship between satisfaction and repurchase intent in business markets." Journal of service Research. 5, (1).55-68. 2002.
- 36. P. Montung, J Sepang and D. Adare. "Pengaruh Kualitas Produk, Kualita Layanan dan Persepsi Harga terhadap Kepuasan Pelanggan- di Restoran Kawan Baru." Jurnal Berkala Ilmiah Efisiensi Volume 15.(5). 678-689. 2015.
- 37. R. Alfin, et al. "Effect of service quality and product quality to corporate image, customer's satisfaction and customer's trust." IOSR Journal of Business and Management 9 (6), 1-9. 2013.
- 38. R. Imelia & E. Ruswant. "Factors affecting purchase intention of electronic House wares in Indonesia." International Journal of Business and Management Invention. Volume 6. Issue 2. pp 37-44. 2017.
- 39. R. Srivastava. "Customer satisfaction-loyalty lLink in Indian online." Management Insight, 10, 57-60. 2014.
- 40. R. Wijaya, N. Farida and Andriyansah. "Determinants of repurchase intentions at online stores in Indonesia." International Journal of E-Business Research Volume 14.(3). July-September 95-111. 2018.
- 41. S. Jorfi and A. Gayem. "Brand equity, brand loyalty and consumer satisfaction." International Journal of Humanities and Cultural Studies. Special Issue. January. 2016.

Investigating Satisfaction as Mediating Variable on the Effect of Product Quality and Perceived Price to Repurchase Intention – The Case of Wardah Cosmetics in Indonesia

- 42. S. Wahyuni and M. Ginting. "The impact of product quality, price, and distribution on purchasing decision on the Astra Motor products in Jakarta." Arthatama: Journal of Business Management and Accounting, 1(1), 18. 2017.
- 43. S.Y. Lam. et al. "Customer value, satisfaction, loyalty, and switching costs: an illustration from a business-tobusiness service context." Journal of the Academy of Marketing Science, 32(3), 293–311. 2004.
- 44. S. Zaid. "The role of familiarity in increasing repurchase intentions in online shopping." Journal of Economics, Business, and Accountancy Ventura Vol. 23.(1). 12 – 18. 2020,
- 45. T.L. Powers and D.B. Valentine. "A review of the role of satisfaction, quality and value on firm performance." Journal of Consumer Satisfaction, Dissatisfaction and Complaining Behavior. vol 21. 80-101. 2008.
- 46. V. Gautama, R.M. Surjani and M.A. Hidayat. "Pengaruh kualitas layanan terhadap kepuasan pelanggan dalam membentuk loyalitas Di Papaya Fresh Gallery Margorejo Surabaya." Jurnal Ilmiah Mahasiswa Universitas Surabaya, 1. 2012.
- 47. V.G. Morwitz. J.H. Steckel. and A. Gupta. "When do repurchase intention predict sales?" Working paper, Marketing Science Institute, Report. pp 97-112. 1997.
- 48. V. Mirabi, H. Akbariyeh, and H. Tahmasebifard. "A study of factors affecting on customers purchase intention case study: the agencies of Bono Brand Tile in Tehran." Journal of Multidisciplinary Engineering Science and Technology (JMEST)Vol. 2 Issue 1, January. pp 267-273.2015.
- 49. V. Mittal &W. Kamakura. "Satisfaction, repurchase intention and repurchase behavior: investigating the moderating effect of customer characteristics," Journal of Marketing Research, 38.131-142. 2001.
- 50. Y.Y. Shih and K. Fang. "The use of a decomposed theory of planned behavior to study Internet banking in Taiwan." Internet Research 14(3):213-223. 2004.